

UNIVERSUUAU

In this booklet you will find out about all the procedures and documents you will need to get the residence card (TIE).

Who needs to get the TIE?

Non-EU citizens from outside the EU and EEA (Liechtenstein, Iceland, and Norway) or Switzerland, who have a visa for longer than 6 months:

- You need to obtain a "*Tarjeta de Identidad Extranjero*" (TIE) to remain legally in Spain for the duration of studies.
- TIE is an identification card issued to foreigners living in Spain.
- You have a maximum of 30 days after entering the European Union to make an appointment.





STEPS TO FOLLOW

- 1. Making an appointment at the Police Station
- 2. City hall registration *Empadronament*
- 3. How to fill in the application Form (EX-17)
- 4. How to pay for the application

RESEARCHERS PROFESSORS &	
STAFF	STUDENTS
	── ✓ ─
	── √ ─ ─
	── √ ─
	── √ ── →
	√
	√
	── √ ──
— / ——	√
×	── √ ── →
	X

REQUIRED DOCUMENTS

Form EX-17 (Original + copy)

Passport-size photos (2)

Passport or National Identity Card (copy + original)

City hall registration - Empadronament (Legal Registration Certificate)

Application fees

A copy of Appointment Confirmation (print it after you make an appointment online)

Medical Insurance or European Health Insurance Card

Sworn statement of having economic means during your stay in Spain

Enrolment letter (in Spanish)

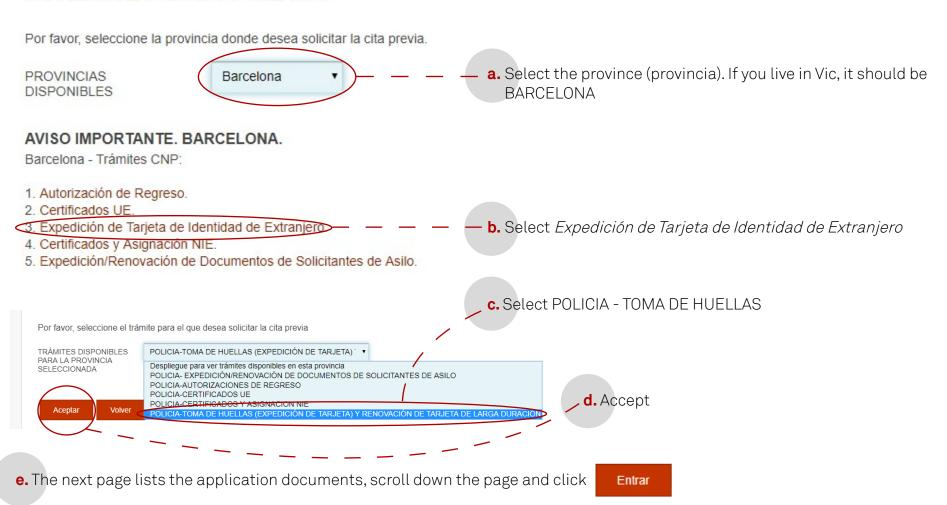
Work contract



Click the following link to

MAKE THE APPOINTMENT

INTERNET CITA PREVIA





MAKING AN APPOINTMENT

f. Complete fields with your information; passport, ID number or NIE number shown within your student visa, name, nationality and expiry date of your visa or passport.

INTERNET CITA PREVIA POLICIA-TOMA DE HUELLAS (EXPEDICIÓN DE TARJETA) Y RENOVACIÓN DE TARJETA DE LARGA DURACIÓN INTRODUZCA LOS DATOS DEL SOLICITANTE DE LA CITA Tipo de documento N.I.E. D.N.I. PASAPORTE *N.I.E. Campo obligatorio *Nombre y apellidos Campo obligatorio *País de nacionalidad Campo obligatorio Fecha de Caducidad de su (dd/mm/aaaa) tarjeta actual *Por favor, valide el Captcha No soy un robot para poder continuar reCAPTCHA

g. Click accept

INTERNET CITA PREVIA

POLICIA-TOMA DE HUELLAS (EXPEDICIÓN DE TARJETA) Y RENOVACIÓN DE TARJETA DE LARGA DURACIÓN

Identidad del usuario de cita

A continuación puede seleccionar cualquiera de las siguientes opciones



h. ASK for an appointment - Solicitar Cita.

If you want to check your appointment click on - *Consultar Citas Confirmadas*.

If you want to cancel an appointment, click on - Anular Cita.

- i. Choose one of the offices which appear in the list. Select the date and time of the appointment.
- j. Print appointment confirmation.

(The office in Vic is located in Carrer del Bisbe Morgades, 4)





TOWN HALL REGISTRATION -EMPADRONAMIENTO

REQUIRED DOCUMENTS

> Identity Card (Passport)

> Housing contract

Address:

Oficina Municipal d'Acollida




Edifici del Sucre **2** Edifici del Sucre C. de la Llotja, 1, 2nd floor (side entrance) Tel. 937027282

Opening Hours:

From Monday to Friday: 10am-13pm From Monday to Thursday: 16pm-18pm (except from 4 June to 20 September and public holidays)

You need to schedule an appointment.



3 HOW TO FILL IN THE APPLICATION FORM EX-17

Click the following link to

DOWNLOAD THE APPLICATION FORM

EX-17Solicitud de Tarjeta de Identidad de Extranjero (TIE)

a. Complete the form with your details.

GOBIERNO DE ESPAÑA Solicitud de Tarjeta de Identidad de Extranjero (TIE) (LO 4/2000 y RD 557/2011)

EX-17

Fenaciae para cellos	
Espacios para sellos de registro	

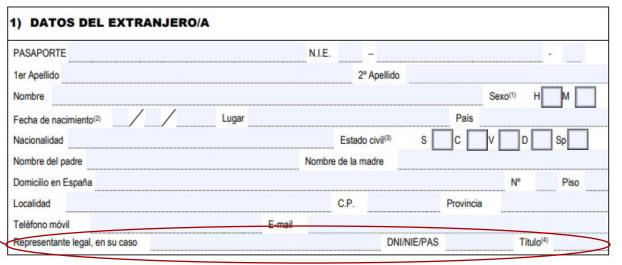
- **b.** Fill in this part only if you have a legal representative in Spain
- c. Click on the marked boxes, as shown below
- 4.1. TIPO DE DOCUMENTO (art. 210)

▼TARJETA INICIAL

☐ RENOVACIÓN DE TARJETA

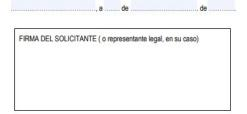
4.2. SITUACIÓN EN ESPAÑA

Estancia por estudios, investigación-formación, intercambio, prácticas o voluntariado



d. Sign, date and print the document for the appointment







HOW TO PAY FOR YOUR APPLICATION

Click the following link to

FILL IN THE APPLICATION FORM

a. Complete your details: NIE / Passport number, Name and Address.



D. Select:

 . Tramitación de autorización de residencia y trabajo de víctimas de la trata de seres humanos.

 Tarjetas de identidad de extranjeros (TIE) y certificados de registro de residentes comunitarios.

 TIE que documenta la primera concesión de la autorización de residencia temporal, de estancia o para trabajadores transfronterizos.

.TIE que documenta la renovación de la autorización de residencia temporal o la prórroga de la estancia o de la autorización para

c. Complete the final section, select "*en effectivo*" to pay in cash as most banks only accept this method of payment.

Forma de pago (*)

© En efectivo () E.C. Adeudo en cuenta

Support Point

UVIC | UVIC·UCC

d. Click Descargar impreso rellenado print the document and take it to any bank to pay the fee. Once paid, they will stamp it so you will be able to hand it over during your appointment. We suggest you to go to Santander Bank (other banks usually request the NIE number to pay).